## Medical Oxygen Society of the Americas


# Feline Leukemia (FeLV) Case Study

In Partnership with
... TBD ???

http://mosao2.org/felv.pdf



### Introduction



MOSA - Medical Oxygen Society of the Americas is seeking support from the international community in conducting a ground-breaking Feline Leukemia (FeLV) Case Study ... to find a cure for FeLV. MOSA headquarters is located in West Palm Beach, FL, U.S.

The goal of the *Case Study* is to determine the efficacy of international scientifically recognized alternative medicine protocols in the treatment of the supposed "incurable" **Feline Leukemia (FeLV)** "retrovirus".

The initial *Case Study* will involve 13 felines who have *previously* tested positive for the "elevated presence" of the p27 core protein biomarker using a standard Veterinary protocol **ELISA Blood Test**.

The ELISA Blood Test for the p27 bio-marker is considered (by the mainstream U.S. Veterinary industry) to be a <u>key indicator</u> identifying the **Feline Leukemia (FeLV) "retrovirus"** is present in a feline.

The 13 felines are currently housed together in their very own practical and spacious "cat house", where they are isolated from all other domestic animals, where they are expected to live out the rest of their lives ... unless negative blood test results can be achieved and verified.

International research suggests that the **elimination of the FeLV** "retrovirus" is possible ... and reversing positive blood tests results.


All test results will be verified by independent laboratory analysis.



- 1. MOSA Medical Oxygen Society of the Americas seeks collaboration with an Animal Rescue / Veterinary Organization, willing to accept donations and beneficial exposure (via the internet and MOSA Campaigns) on behalf of ... the FeLV Case Study.
- **2. MOSA seeks the participation** of at least one qualified Veterinarian, local to the Jupiter / Palm Beach Gardens FL area, interested in leading the **FeLV Case Study**.

In respect of the Veterinarian's valuable time and efforts, MOSA will do everything within its capabilities to ensure the absolute minimal inconvenience and disruption to the Veterinarian's schedule, and the smooth running of all aspects of the **FeLV Case Study**.

- **3. MOSA welcomes all Veterinarians** (Local, National and International) who may be interested in participating in the **FeLV Case Study** in other capacities, such as, offering their support, knowledge and expertise ... or to express interest in future case studies.
- **4. MOSA will be responsible for undertaking all case study tasks** with respect to the planning, organization and administrative work (data analysis, reports, presentations and related materials) ... **accept when Qualified Veterinary Intervention** is required.
- **5. The 13 FeLV Case Study Felines** are located in their very own clean, spacious "cat house" on private property located in Jupiter, FL. Their guardian is a very caring owner, experienced providing beneficial daily nutrition and hygiene protocols, and administering oral and injection medication. These felines are in safe hands and well taken care of.
- **6. MOSA welcomes the co-operation from Laboratories or Institutes** willing to donate the time in analyzing the necessary Blood Tests required through the course of the study, or a reduction in laboratory costs for the required case study blood tests only.
- **7. MOSA welcomes support from caring animal owners and citizens worldwide**, who can help by raising awareness and encouraging their own Veterinarians to support our research efforts ... so we can cross another disease / diagnosis off the mainstream medical "incurable" list ... and save the lives of many condemned animals.
- **8. MOSA welcomes donations** to assist with costs strictly related to **MOSA** FeLV studies. Donations and recommendations towards future **MOSA** Veterinary Studies also appreciated.




### Part 1











# Feline Leukemia (FeLV)

"Incurable"

**???** 



According to the Merck Pharmaceuticals Veterinary Manual:

"Despite the widespread use of vaccines, **Feline Leukemia Virus (FeLV)** remains one of the most important causes of morbidity and mortality in cats."


**Feline Leukemia (FeLV) "retrovirus"** is considered "incurable" ... according to the mainstream U.S. Veterinary industry, using the best of "allopathic medicine protocols".

However, a wealth of scientific research, in addition to innumerable credible U.S. and international Veterinary experiences spanning several decades ... suggest otherwise:

- \* Oxygen Medicine destroys all viruses safely and effectively in vivo and in vitro.
- \* Oxygen Medicine reverses clinical symptoms and positive FeLV blood tests.
- \* Over 35+ years ago, back in 1977, there were reports of hundreds of FeLV positive cats becoming negative worldwide.
- \* Mardi Jacob, Director of Pet Pride Cats of Oregon, a rescue facility in Portland, United States, has reported over a five year period that she reversed 159 FeLV positive felines (using various alternative medicine protocols).
- \* To give credence to this accomplishment, the **FeLV testing** was performed at the diagnostic laboratory at the **School of Veterinary Medicine**, **Washington State University**, **United States**.

**Feline Leukemia** is "diagnosed" using standard in-house veterinary blood tests which test for "elevated levels" of the **p27 protein** which "allopathic medicine suggests" is an indicator for the presence of the **Feline Leukemia** "retrovirus".

However, "elevated protein levels" can be caused by many other factors, including stress, nutritional deficiencies, exposure to common chemicals, response to a common cold virus, natal antigens, and vaccine reactions / bio-markers ... to name but a few.



#### "50% of positive in-house FeLV blood tests are "false-positive" results."

- National Cat Center, U.K. (www.cats.org.uk/)

Results of the ELISA Blood Test can vary from positive to negative ... and negative to positive. A feline may test positive by ELISA, but several weeks later, test negative. - Dr. Steven Hadaway DVM, (35+ year) - United States

Kittens that test positive by ELISA should be re-tested when they're older than 16 weeks of age, when the mother's (natal) antigens should be out of their system.

- Dr. Steven Hadaway DVM, (35+ year) - United States

A far too common practice for U.S. Veterinarians is in recommending euthanasia too soon after a feline tests positive for "elevated levels of the p27 protein". Alarmingly, countless felines (including healthy felines) will be euthanized that very same day!

Sadly, *this occurs* with little consideration to other signs or tests of good health, the absence of other symptoms ... and the *known unreliability* of the ELISA tests.


In addition, despite independent laboratory blood testing being recommended to confirm the FeLV diagnosis ... this recommendation is not always followed.


How would you feel if a "50% accurate blood test" for "elevated protein levels" ... sentenced you to death (the same day within hours!) while completely ignoring the numerous proven alternative medicine treatments ... to cure your condition?

#### How would you feel if human medical doctors followed similar protocol?


"Any human medicine-related tests with a reported accuracy of 50%, when tested in the medical field, will simply be *non-accepted as a ground for any medical procedure* and will require additional information and more accurate tests ...

It is therefore, unacceptable to propose euthanasia to felines (so soon) after showing a positive FeLV test with similar reduced accuracy. It is equally unacceptable to, neither research or utilize international scientific and peer-proven effective protocols." – MOSA





### Part 2






#### **Alternative Medicine**

#### VS

## Feline Leukemia (FeLV)





"Alternative medicine ... offers veterinary and human medicine industries "multiple choices" in potent, non-toxic, and extremely effective treatment protocols capable of directly eliminating all viruses and "retroviruses" ... reversing "positive" retroviral blood test results (including FeLV) and restoring immune systems health ... while also successfully treating other related disease symptoms and immune deficiency conditions."


Alternative medicine ... offers veterinary and human medical industries numerous therapies, "scientifically and medically proven internationally" (including by U.S. doctors, U.S. veterinarians, U.S. scientists, U.S. medical institutions and U.S. educational institutions), for consistently and safely curing and reversing diseases in medical and veterinary clinics worldwide ... without the need for harmful steroids (immune systems suppressors) or toxic medications which simply cannot treat underlying disease causes.

Unfortunately, these alternative medicines and therapies have faced tough battles in a few countries in the face of modern systematic suppression and propaganda via "special interests", medical, scientific and media elements, allopathic medical dogma, pseudoscientific practices ... and even "government approved" import bans.

Subsequently, these very same countries also have "championed" modern healthcare systems "leading the world" in their "inability" to reverse chronic degenerative disease!

World leaders, royalty, celebrities, government officials, and even the staunchest of allopathic medicine advocates, such as, pharmaceutical drug officials (and their friends and families) ... have all "quietly sort out" alternative medicine treatment, knowing that the drug treatments protocols they promote ... are harmful, toxic and simply ineffective.

The MOSA - Feline Leukemia (FeLV) Case Study ... presents the opportunity to boldly test and validate (or not) the international medical research, while embracing new safe, effective and non-toxic medicines and treatment protocols, saving feline lives ... and challenging the current U.S. mainstream "incurable theory" of Feline Leukemia.



### Part 3









#### **Oxygen Medicine**

VS

## Feline Leukemia (FeLV)

All Viruses & Retroviruses



- \* Oxygen Medicine destroys all viruses and safely and effectively <u>in vivo and in vitro</u>.
- \* Oxygen Medicine reverses clinical symptoms and positive *FeLV* blood tests in felines.
- \* Oxygen Medicine reverses clinical symptoms and positive *COGGINS* tests in horses.
- \* Oxygen Medicine is supported by an extremely impressive amount of international research in treating numerous conditions across a vast spectrum of Human Medicine, Veterinary Medicine and Dentistry.

( www.mosao2.org/news.html)

## Medicine Ozone / Oxygen (03)

VS

## Feline Leukemia (FeLV)

**All Viruses & Retroviruses** 

In a brief to the <u>NATO Blood Committee</u>, the <u>Surgeon General of the Canadian Armed Forces</u> announced that... "<u>a 3-minute Ozonation (O3/O2)</u> of serum spiked with one million **HIV-1** particles per milliliter would achieve virtually <u>100% viral inactivation</u>."

The study also found that the <u>(Ozonation O3/O2)</u> procedure would destroy several other lipid-encapsulated viruses (for example, **FeLV**) including <u>Simian Immunodeficiency Virus (SIV)</u> and various other viral strains of interest to <u>VETERINARIANS</u>:

- Bacteria Aeromonas Hydrophila Coliform Bacteria Staphylococcus aureus
- Coxsackievirus
- Echovirus
- Fungi Candida Utilis
- Hepatitis Viruses
- Herpes Viridae Simplex, Varicella-Zoster, Cytomegalovirus, Epstein-Barr Virus.
- Lipid-Encapsilated Viruses Feline Leukemia (FeLV)
- Orthomyxoviridae Influenza
- Paramyxoviridae Mumps, Measles
- Retroviridae Human Immunodeficiency Virus (HIV), Simian Immunodeficiency Virus (SIV), Anemia Virus, Equine Infectious Virus
- Rhabdoviridae Rabies
- Polioviridae

This study was conducted in association with: the <u>Canadian Department of National Health and Welfare</u>, the <u>Canadian Department of National Defence</u>, the <u>Canadian Animal Disease Research Institute</u>, Laboratory and Research Services Bureau, <u>Laboratory Centre for Disease Control Ottawa, Canada</u>, **AID's patients** at the <u>Ottawa General Hospital</u>, (approved by the <u>Canadian Health Protection Branch</u> and the <u>Ottawa General Hospital's Ethics Committee</u>), Mueller Medical International Inc. (Oakville, Ontario, Canada), Medizone International Inc., New York, and Cornell University, Ithaca, NY.

Two teams of US virologists have used comparable (03/02) gas-diffusion techniques to confirm the Canadian findings.

(N.B. FeLV, HIV, and FIV all belong to the same virus family ... "retroviruses").



<u>In United States:</u> Like HIV, the FeLV virus is a lipid-enveloped virus. <u>- Fred W. Scott, DVM, PhD - Interim Director, Cornell Feline Health Center (Virology) - www.vet.cornell.edu/</u>

<u>In United States:</u> Medical Ozone has previously been shown to possess **potent antiviral** activity, especially when used against lipid-enveloped viruses (For example, FeLV). For this reason we investigated the use of ozone as a potential anti-HIV-1 agent.

It is readily apparent that **Medical Ozone** may be of use in rendering blood products, both proteinaceous and cellular, free of **HIV-1** and **other infectious agents**.

**Medical Ozone** was found to inactivate **HIV-1 virions** in a dose-dependent manner. The data indicate that the antiviral effects of ozone include viral particle disruption, reverse transcriptase inactivation, and/or a perturbation of the ability of the virus to bind to receptor on target cells.

**Medical Ozone** treatment offers promise as a means to inactivate human retroviruses in human body fluids and blood product preparations. - The American Society of Hematology (1991)

<u>In Germany:</u> Dr. Horst Keif is curing **AIDS** victims in the Munich area of West Germany, by hyper-oxygenating their blood with **Medical Ozone**, which destroys the **HIV virus** on contact.


As the **Ozone (O3) molecules** dissolve into the blood, they give up their third oxygen atom, releasing considerable energy, which **inactivates all lipid-envelope viruses (FeLV)**, while leaving the blood cells unharmed. <u>- Dr. Richard Wilhelm B.Sc</u>

<u>In United States:</u> I have kept in continual contact with **6 U.S. MD's** who, independent of each other, have collectively reported bringing **over 300 AIDS patients** to **HIV-negative** status using **Medical Ozone (O3)**. This includes, complete eradication of secondary disease factors, such as energy loss, weight loss, diarrhea etc. <u>- National Institute of Health - Ed McCabe</u>

http://mosao2.org/news.html

<u>In Finland:</u> A Finnish **HIV patient** received a course of **Medical Ozone** treatment ten years ago, in Tallinn (Estonia), which he continued later in Finland. As a result, he was later tested for **HIV** in the **University of Helsinki - Department of Virology**. His results were **HIV-negative**, and no virus was found yet, even after half a year.

http://www.otsoniterapia.net/taudit/hiv.htm



<u>In Germany:</u> A review of **300,000 patients** who were given more than **5 million Medical Ozone (O3)** treatments concluded that when strict protocols were followed the rate of adverse effects was **0.000007%** ... and that there was **no evidence of carcinogenicity**."

- Jacobs MTH: Untersuchung uber Zwischenfalle und Typische Komplikationenin der Ozone - Sauerstoff Therapie (AufzugAPRIL 1, 1993 CAN MED ASSOC J 1993; 148 (7) 1159 auf der Dissertation). Ozo Nachrichten 1986; 1: 5

<u>In Germany:</u> 10,000+ units of human blood containing hepatitis virus were rendered safe through treatment with a mixture of Medical Ozone (O3) and Oxygen (O2) for transfusion.

- http://www.ncbi.nlm.nih.gov/pmc/articles/PMC1490857/

<u>In Italy:</u> 27 herpes patients with intravenous injections of (O2) Oxygen and (O3) Ozone... all patients healed completely after a minimum of one and a maximum of five injections. Five years later 24 of the 27 were still outbreak free. Re-infection was suspected in the other three.

- Dr. R. Mattassi - Division of Vascular Surgery, Santa Corona Hospital, Milan, Italy

<u>In Cuba:</u> Fifteen adults patients suffering from **herpes zoster** were treated with injections of **O3 Ozone / O2 Oxygen** for a period of fifteen days. All patients were completely symptom free after the treatment AND follow-up examinations a year later showed not one relapse."

- Center of Medical and Surgical Research, Havana, Cuba

<u>In United States and Canada:</u> It is well documented that **hypoxia (lack of oxygen)** occurs with **HIV** and **herpes infections**, which attack the circulatory and nervous system. Changes in tissue coloration (especially the hands and feet), often aggravated by temperature changes, occur in **HIV-positive** person. **Hyperbaric Oxygen Therapy (HBOT)** reverses these symptoms and increase circulatory perfusion.

- Rapid Recovery Hyperbarics - www.HBOT4U.com



## Hyperbaric Oxygen (HBOT)

VS

## Feline Leukemia (FeLV)

**All Viruses & Retroviruses** 

#### HIV Antiviral Effects of Hyperbaric Oxygen Therapy (HBOT).

Reillo MR, Altieri RJ.- Lifeforce Hyperbaric Medical Clinic, Baltimore, MD, USA.

Researchers have speculated that **hyperbaric oxygen therapy (HBOT)** has an **antiviral** effect in **HIV** infection.

To determine HBO's antiviral effect, the authors performed ex vivo and in vivo quantitative assays on HIV-infected plasma and peripheral blood mononuclear cells (PBMCs) at baseline and after treatment. The authors also HBO treated uninfected PBMCs and then exposed them to HIV at ambient pressure.

HIV viral load was decreased in the infected cells, and few viruses entered uninfected PBMCs exposed to HBO. The results of this study support the theory that HBO has an antiviral effect.

#### HIV: Reactive Oxygen Species, Enveloped Viruses and Hyperbaric Oxygen.

Baugh MA.- BaroAntiviral, San Diego, California 92103, USA.

This paper demonstrates there are many examples in the literature of contradictory data concerning reactive oxygen intermediates (ROIs)... and their enhancement or diminution of viral replication. Nevertheless, ROIs repeatedly have been shown to be **virucidal** against **enveloped-viruses** like the human immunodeficiency virus (**HIV**).

**Hyperbaric oxygen therapy (HBOT)** increases the production of ROIs throughout the body, leaving no safe harbor for the virus to hide outside the genome. This technique already has been tried on acquired immune deficiency syndrome (AIDS) patients, with exciting results.

Historically, the biggest setback to demonstrating HBO's antiviral effects has been the investigator's folly of studying non-enveloped viruses or failing to initiate ROI production. ROIs specifically attack areas of unsaturation occurring in polyunsaturated fatty acids of cell membranes and viral envelopes.

Moreover, it consistently has been shown that a peroxidized viral envelope breaches, and a breached viral envelope causes viral disintegration.





#### The Effectiveness of Intermittent Hyperbaric Oxygen Therapy (HBOT) in Relieving Drug-Induced HIV-Associated Neuropathy.

Jordan WC.- Department of Internal Medicine, Charles R. Drew University of Medicine and Science, King-Drew Medical Center, Los Angeles, California 90059, USA.

This 3-month study evaluated the effects of **hyperbaric oxygen** on drug-induced neuropathies in 22 patients with human immunodeficiency virus (**HIV**).

All patients included in the study had been taking an antiretroviral medication for at least 12 months and had subjective symptoms of numbness or tingling, lethargy, and a decrease in deep tendon reflex. Patients with an active substance abuse history or Kaposi's sarcoma were excluded.

Of the 20 patients who completed the series, 17 had significant improvement, 2 had a demyelinating disorder that may have affected the outcome, and 1 had no change.

#### **Hyperbaric Oxygenation in the Combined Therapy of Infectious Diseases.**

Ivanov KS, Liashenko II, Kucheriavtsev AA, Finogeev IP, Zhdanov VP, Khodzhaev GA. Klin Med (Mosk). 1992 Jan;70(1):90-2.

**Hypoxia** plays an important role in pathogenesis of infectious diseases. Therefore, its correction is an essential factor in pathogenetic anti-bacterial treatment.

**Hyperbaric oxygenation (HBO)** as a leading method in current anti-hypoxic therapy was studied in combined medication for typhoid, diphtheria, meningococcal infection, **viral hepatitis**.

HBO sessions were given to 331 patients, 363 controls did not receive HBO.

Utilization of HBO provided much better saturation of blood with oxygen, eliminated metabolic disorders, warranted favorable course and outcomes of the diseases.





#### The use of Hyperbaric Oxygenation in Treating Viral Hepatitis B and the Reaction of the Blood Leukocytes

Gabrilovich DI, Musarov AL, Zmyzgova AV, Shalygina NB.- Ter Arkh. 1990;62(1):82-6.

A total of 75 patients with **virus hepatitis B** of medium gravity were examined for the effect of **HBO** on the clinical course of the disease and blood leukocyte reaction. This reaction was tested on the basis of a complex of rosette-forming and cytochemical tests.

**HBO** was found to produce a favourable effect if used at the early stages of the treatment (the first week of hospitalization). The effect consisted in significant reduction of the rate of exacerbations and residual phenomena.

**HBO** provoked a decrease in the content of T and B lymphocytes by the 10th session of the treatment.

A close relationship was revealed between **HBO** efficacy and the initial level of functional metabolic activity of leukocytes.

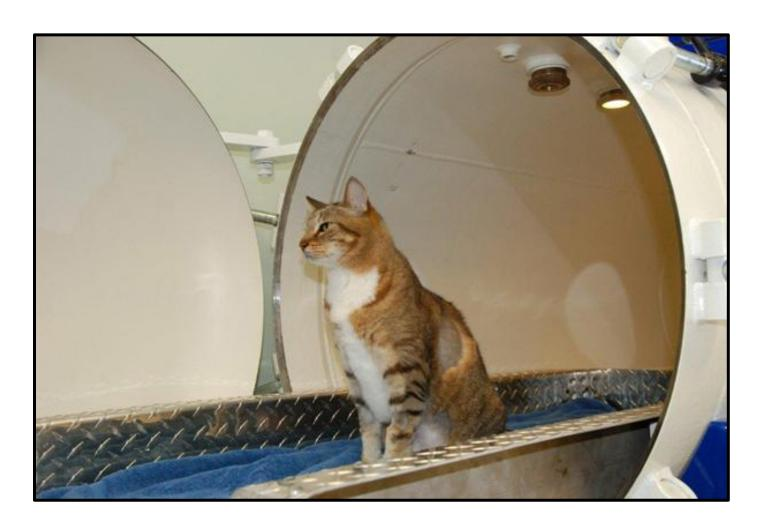
The use of **HBO** was always accompanied by the rise of that activity during the treatment.

The use of **HBO** at later times of the treatment (weeks 4-5) did not produce any well-defined clinical effect.

Thus, **HBO** (8-10 sessions, pressure 1.5 absolute atmosphere, exposure 45 min) may be indicated as a prophylactic measure in respect of an unfavourable disease course with regard to the patients' selection on the basis of a complex of cytochemical tests.

http://www.jenkshealthteam.com/HIV-Viral-Abstracts.html





**Calusa Veterinary Center in Boca Raton, Florida**, was among the first animal hospital in the nation to acquire a **hyperbaric oxygen chamber**, which is more compact than ones for humans.

"Treatment times last about one hour and are given one or two times daily. Most patients require no sedation and remain calm and relaxed during the treatment. The animals safely and painlessly inhale and absorb the oxygen. - Dr. Andrew Turkell.

**Hyperbaric oxygen therapy** is often used in combination with other forms of therapy to treat injuries and illnesses including wounds and burns, post-surgical swelling, sepsis, pancreatitis, necrosis, and stroke.

It reduces swelling and inflammation, eases pressure and edema caused by head or spinal cord injuries, stimulates new blood vessel formation in healing tissues, improves control of infection, and promotes wound healing.

http://www.dogster.com





**Japanese Veterinarians** are now providing **Hyperbaric Oxygen Therapy (HBOT)** for dogs ... and is not limited by any particular disease, diagnosis, or breed.

http://www.hbotruth.com

"Although there are hundreds of Hyperbaric Oxygen Chambers in the U.S. ... **Europe, Russia** and **Japan** boast many thousands!"

"The medical establishment in **Japan** claims that no citizen is ever more than half an hour away from a hyperbaric oxygen chamber."



"Although there are hundreds of Hyperbaric Oxygen Chambers in the U.S. ... **Europe, Russia** and **Japan** boast many thousands!"

"The medical establishment in **Japan** claims that no citizen is ever more than half an hour away from a **hyperbaric oxygen chamber**."


According to *Giordano and Goldfarb* ... "The U.S. is just now catching-up to the rest of the world in **Hyperbaric Oxygen Therapy (HBOT)**."


"After undergoing the pressurized oxygen treatments (**HBOT**), he no longer takes medications and has no difficulty communicating."

It just made sense, that when you check people's oxygen, especially with chronic degenerative disorders, they seem to be <u>low on oxygen</u> and didn't have any energy." - David Darbro, M.D.

"Farr points out; the medical profession is becoming more receptive to oxygen therapy's potential benefits. For example, 10 to 12 years ago there were only eight locations in America for the use of **hyperbaric oxygen (HBOT)**. Now there are 28, and that number is increasing all the time. "

"More and more people are becoming familiar with HBOT, and we're getting more and more requests from the medical profession about what other conditions it can help." – Dr. Hughes





### Part 4












#### "Colloidal Silver Cure"

#### VS

### Feline Leukemia (FeLV)

#### **All Viruses & Retroviruses**

**Antibiotic, Anti-Microbial, Immune Deficiencies** 



**Colloidal Silver** is a safe and proven medicine that may be used internally and externally. In the nineteenth century, **Colloidal Silver** - also known as *Argentum colloidale*, *Argentum crede* and *collargolum* - was a prominent treatment for everything from colds to skin infections.

Extensive international scientific evidence points to the fact that **Colloidal Silver** safely destroys all types of virus including the *HIV* retrovirus. It is strongly suggested by research scientists, such as **Dr. Gary Smith** and others, that "**silver ions** are essential to the immune system".

<u>In United States:</u> In the 1970's and 80's ... the late **Dr. Robert O. Becker, M.D.** conducted ground-breaking research at **Syracuse Medical University, New York, U.S.** using tiny, electrically generated, sub-microscopic silver particles.


In human trials **Dr. Becker** found **Colloidal Silver** gave absolutely *no harm to cells or tissues* in the human body. **Silver nano-particles** *cured the infections* (including many antibiotic-resistant cases of *osteomyelitis*) ... and also *triggered bone healing and tissue regeneration*.

<u>In United States:</u> "Beginning in the 1970s, several independent researchers found that silver ions easily destroy *Candida* and other *fungi*. But it wasn't until **a pilot study during the mid-1990's** that included human patients suffering from *terminal AIDS* that medical researchers established solid evidence showing just how *quick and effective silver ions* can be in the treatment of *Candida* as well as *HIV* (retroviruses).

**In this study, nine individuals who were near death** were divided into two subgroups. One group suffered from *HIV* and a *terrible Candida infection*. The other group suffered from both *HIV* and an extreme form of *malnutrition* (known as Wasting Syndrome).

The researchers found that in both groups the **Colloidal Silver** was capable of killing pathogens and purging the bloodstream of germ defenses in order to restore the immune system."

- Dr. Jonathan Wright, M.D



#### HIV / AIDS and Feline Leukemia - FeLV are Two-Sided Medical Conditions:

- **1.** First, is the *HIV / FeLV retrovirus*, which is said to attack the immune system.
- **2.** Second, are the main outward effects, the conditions / diseases / symptoms resulting from the weakened immune system.

#### **Colloidal Silver is a Two-Edged Sword:**

Research evidence shows that **Colloidal Silver** is a **two-edged sword** capable of successfully fighting this two-sided medical condition ... <u>no virus can live in a system with **Colloidal Silver**</u>:

- **1.** First, **Colloidal Silver** attacks the **HIV** virus directly and very effectively.
- **2.** Second, **Colloidal Silver** then *forms virtually its own immune system* to ward off the various health problems the immune system has not been able to handle (*viruses*, *bacteria*, *parasites*).

The daily ingestion of **Colloidal Silver** is like having a *second immune system*. It lessens the load on the body's natural immune system, and effectively kills the many thousands of viruses and bacteria that are present throughout the body. However, tests have shown that, due to the high absorption of **Silver** into the small intestine, the "friendly bacteria in the large intestine are unaffected."

- **Colloidal Silver** greatly enhances any immune system in general.
- **Colloidal Silver** supports the T-cells in their fight against foreign organisms in the blood.
- **Colloidal Silver** virtually forms a second immune system, actually protecting and defending the T-cells, as well as doing their work for them.

As a preventative, **Colloidal Silver** is unsurpassed. Sufficient **Colloidal Silver** taken daily will preclude *infection*, *viruses*, *bacteria*, *parasites*, *disease*, *contagions* and *serious burn toxicity*.

Parasites are being recognized more and more as a cause of failing health and are often present in *Cancer* and *HIV / AIDS* patients. Parasites and also killed by **Colloidal Silver** ... in six minutes or less!



<u>In United States:</u> Colloidal Silver is a proven killer of bacteria. It is a far more *efficient* antibiotic than any allopathic pharmaceutical drug medicine, *leaving no antibiotic resistant* mutations behind.

**In a 1999 study** conducted by independent researchers at **Brigham Young University**, **Utah**, **U.S.**, (published and referenced in an article by Lois M. Collins in Deseret News, May 16, 2000), showed that colloidal silver was effective in <u>killing 650 bacteria in less than five minutes</u>, at most, in concentrations of five to six parts per million (ppm).

This study is one of the most frequently cited because of the broad range of bacteria that was included in the research. No further research was possible by the department as it was <u>unable to</u> <u>secure a government grant</u>.

The results of this **Brigham Young University** study were a "startling revelation" to the world of allopathic medicine. Alarmingly, it is <u>all too common in the U.S.</u> for medical cures (which will threaten pharmaceutical profits) ... to <u>never receive research funding or positive media attention</u>.

**Daryl Tichy** (a member of the administrative staff of **Brigham Young University, Utah, U.S.**) has also been successfully experimenting with **Colloidal Silver** in the treatment of **AIDS**, along with **warts** and **Parvo Virus** in a dog.

**Tichy** said he had the material (**Colloidal Silver**) tested at two different labs; results showed the solution *killed a variety of pathogens*, including the *HIV virus* ... I don't have a doubt in my mind", he said.

... Tichy has not been able to obtain any funds to continue his research.



The **Colloidal Silver** has killed the mutated cell, virus and all. **Colloidal Silver** kills ALL viruses, precluding future mutations as it also kills the **HIV virus-invaded cell** within minutes.

As a catalyst, **Colloidal Silver** is not affected in the reaction, and it continues to kill any other single celled pathogen that is in its presence.

In addition, it lessens the toxicity due to the average amount of virus and bacterial activity that occurs naturally in the body. ".

This "second immune system" acts parallel to, and independent of, the body's own first line of defense, which is a major advantage in warding off *outbreaks of influenza* or other germ, plaque or pestilence.

By taking **Colloidal Silver** at the correct dose rate is to have protection that is unsurpassed.

<u>In United States:</u> With reference to the healing powers of **Colloidal Silver**, an **American surgeon**, **Dr William Stewart Halstedwrote** in 1913, after referring to the age old practice of placing pure silver wire in and around wounds:

"I know of nothing that could take its place, nor have I known anyone to abandon it who has thoroughly familiarized him or herself with the technique of its employment. We may have only scratched the surface of tale medical brilliance of silver.

Already it is an amazing tool, as it stimulates bone-forming cells, cures the most stubborn infections, and stimulates healing of skin tissue."

Numerous articles in medical journals of **Colloidal Silver** can be found dating usually before 1940. New articles and data will soon be appearing as more doctors rediscover this safe and effective solution.



For many years there was a law that required hospitals to use a silver solution in the eyes of newborn babies to ensure that they would not go blind if the mother happened to have gonorrhea.

The silver compound used was black and ugly, but you could make no mistake that the baby was treated because they would have the tell-tale black eyes for days.

The silver solution was inexpensive and <u>absolutely effective against nearly all</u> <u>pathogens</u> ... which meant the pharmaceutical companies could make no money from using this successful healing protocol.

So, they lobbied for and were successful in, substituting the more effective medicinal silver for their narrow band pharmaceutical antibiotics.

The "antiquated" silver solutions were quietly shelved in favor of modern narrow band or selective antibiotics.

Now the doctor would prescribe an antibiotic designed to kill a specific microbe. If it didn't work, or you got another type of microbe, then he would prescribe another antibiotic.


Since there was no money to be made from the inexpensive colloidal silver that killed virtually all of the pathogenic microbes, it was no longer promoted by the pharmaceutical companies, no longer taught in the medical schools and no longer available through standard medical supply sources.

http://nutrionomics.com/index colloidal silver.html

http://curezone.com/foods/silver.asp

http://www.kellycolloidalsilver.com/site/694355/page/211621

http://www.auroville.com/Vijnana/silver/faq.htm



#### Mode of Antiviral Action of Silver Nano-Particles Against HIV-1

Humberto H Lara\*, Nilda V Ayala-Nuñez, Liliana Ixtepan-Turrent, Cristina Rodriguez-Padilla

Lara et al. Journal of Nanobiotechnology 2011, 9:38

**Abstract: Silver nanoparticles** are effective virucides as they inactivate **HIV particles** in a short period of time, exerting their activity at an early stage of viral replication (entry or fusion) and at post-entry stages. The data presented here contribute to a new and still largely unexplored area; the use of nano-materials against specific targets of viral particles.

**Background:** Silver nanoparticles have proven to exert antiviral activity against **HIV-1** at non-cytotoxic concentrations, but the mechanism underlying their HIV-inhibitory activity has not been not fully elucidated. In this study, **silver nanoparticles** are evaluated to elucidate their mode of antiviral action against **HIV-1** using a panel of different in vitro assays.

**Results:** Our data suggest that **silver nanoparticles** exert **anti-HIV activity** at an early stage of viral replication, most likely as a virucidal agent or as an inhibitor of viral entry.

**Silver nanoparticles** bind to gp120 in a manner that prevents CD4-dependent virion binding, fusion, and infectivity, acting as an *effective virucidal agent against cell-free virus* (laboratory strains, clinical isolates, T and M tropic strains, and resistant strains) *and cell-associated virus*.

Besides, **silver nanoparticles** inhibit post-entry stages of the **HIV-1 life cycle**.


**Conclusions:** These properties make **silver nanoparticles** a broad-spectrum agent not prone to inducing resistance that *could be used preventively against a wide variety of circulating HIV-1 strains.* 

http://www.jnanobiotechnology.com/content/9/1/38

http://nutrionomics.com/Article%20-%20Silver%20Med/silver\_HIV\_02.pdf

http://nutrionomics.com/Article%20-%20Silver%20Med/silver HIV 01.pdf





### Part 5







#### "The Carnivora Cure"

For Cancer, AIDS, Viruses and Other Pathologies

#### **Published in:**

## Immune Perspectives (Summer 1994)

A quarterly magazine focusing on the innate human healing response and featuring indepth articles on clinical nutrition, botanical medicine and psychoneuroimmunology.



**CARNIVORA** ® **Immune Modulator & Enhancer** is the original natural discovery from **Germany** ... and developed by **Dr. Helmut Keller**, a world renowned **Cancer Physician**.

**Carnivora** ® is a patented phytonutrient extract of the **Venus Flytrap Plant** ... **Dionaea muscipula**. Modern science and medicine has repeatedly proven the potent healing properties of **Carnivora** ® ... successfully treating and reversing innumerable diseases.

**Carnivora** ® is administered intravenously (IV), orally, by inhalation, or by injection.

<u>In United States:</u> According to **Morton Walker, DPM**, in an article he wrote entitled: "The Carnivora Extract"... Carnivora is highly effective for the <u>total elimination of the HIV virus</u> in vivo from human blood and <u>may be considered a cure for AIDS</u>."

- Wellness Directory of Minnesota, U.S.

http://www.mnwelldir.org/docs/cancer1/altthrpy.htm#Carnivora

**In Germany: Carnivora ®** is used in the *treatment of chronic diseases*, including most forms of cancer, ulcerative colitis, multiple sclerosis, all types of "*incurable" herpes viral infections*, chronic arthritis, *viruses*, *and almost any immune deficiency state*, *including AIDS / HIV*.


In 1988, the active component of **Carnivora**, **plumbagin**, was isolated, and has since repeatedly *proven itself* to be a *powerful immuno-stimulant* ... in vivo and in vitro.

- Excerpt from "German Cancer Therapies" (2003).

<u>In Germany:</u> One patient who used **Carnivora extract** was **Ronald Asti**, a person with **AIDS** who was suffering from ARC (AIDS-Related Complex).

He traveled to **Germany** for treatment, and returned four months later, *completely free of AIDS*, his blood showing *no signs of the HIV-1 antigen* after multiple tests.

http://mosao2.org/news\_carnivora.html



<u>In United States:</u> In the 1980's, when **U.S. President Ronald Reagan** was diagnosed with *multiple cancers* ... he flew to **Germany** to see the great German doctor, **Hans Nieper, M.D**.

**Dr. Nieper** treated cancer and other disease with a combination of vitamins, minerals, enzymes, and animal and plant extracts, including: **Carnivora, Medical Ozone (O3)**, European Mistletoe (Iscador), Laetrile (Vitamin B-17), Cesium Chloride and Enzyme Therapy (all suppressed in US).

Having therapies from around the world at his disposal, **U.S President Ronald Reagan** continued to order **Carnivora herbal drops** to take as a preservative, and had it sent directly to the **White House**. Thereafter, he drank thirty drops of the **Carnivora extract** in a glass of purified water or **herbal tea** four times a day.

Interestingly, while most American cancer patients look withered and lose their hair and vitality, **U.S. President Ronald Reagan** maintained his famous pompadour hairstyle, his handsome looks, warm smile and vigorous stride. He died 20 years later of pneumonia ... not from cancer!

Since 1981, **Dr. Nieper** has treated *over 2000 patients*, with **Carnivora** extract, including high-ranking **U.S. Government Officials**, **U.S. Cancer Officials and U.S Healthcare Officials** (AMA, ACS, FDA) their friend and family members ... **U.S. Celebrities** and **European Royalty.** 

Studies have shown that **Carnivora** alone can *reduce tumor weight* with *no side effects*, and in some cases ... *complete remission (especially if patients have not received toxic chemotherapy poisoning)*. **Carnivora** is *non-toxic and non-mutagenic* (does not cause cellular mutations).

Unfortunately, although **U.S. President Ronald Reagan** *refused America's outdated cancer treatments* ... he did not share his cancer story publicly with his fellow Americans.

- Excerpt from "German Cancer Therapies" page 101 (2003).

<u>In United States:</u> Renowned New York physician, Dr. Robert C. Atkins, medical director of the Atkins Center in New York City, U.S., employed Carnivora as part of his generalized model for *immune modulation*. He was impressed mightily by the results achieved when the remedy was used:

"The reason these results are impressive is they show that **Carnivora** 'works' and is suitable as an effective partner to other **non-toxic** (remedies) that also work."

- Excerpt from "German Cancer Therapies" page 62 (2003).



**Dr Morton Walker** in his book "**German Cancer Therapies**" wrote that **CARNIVORA** ® is made from the Venus Flytrap plant, the same plant that Charles Darwin called "The most wonderful plant in the World".

**Carnivora** is *non-toxic* and contains properties that are *immunomodulatory*, *anti-viral*, *anti-tumoral*, *anti-parasitic*, *anti-microbial* & *anti-bacterial*. Additionally, Carnivora enhances the action of natural antibiotics due to its effect on antibiotic bacteria.

From this most unique plant comes an array of constituents with diverse properties that have shown in extensive research and clinical studies to assist in the prevention of illness and disease as well as battle even the most deadly diseases including cancer for 30 years.

"Carnivora is a broad spectrum agent against gram positive and gram negative microorganisms, bacteria, viruses, pathogenic fungi, protozoa and human pathogenic worms."

Due to the effect Carnivora has on the immune system, it is an effective treatment for infections caused by <u>RNA viruses</u> and <u>chronic infectious diseases</u> such as <u>influenza</u>, <u>lyme diseases</u>, <u>hepatitis C</u>, <u>Chrohn's disease</u>, <u>sexually transmitted diseases</u>, <u>candidiasis</u>, <u>chronic fatique syndrome</u>, <u>lupus</u>, <u>ulcerative colitis</u>, <u>multiple sclerosis</u>, <u>psoriasis</u>, <u>chronic arthritis and other immune-deficient and autoimmune diseases</u>.

Unfortunately, for those who live in the U.S. individuals **cannot legally import Carnivora to the U.S.** without first proving that they suffer from a life-threatening disease.



Cancer Studies of reported in the book "German Cancer Therapies" by Dr. Morton Walker:

Cancer studies of **Carnivora®** were conducted by professor **Dr. Dieter Kurt Todorov**, **D.Sc.**, - Chief of Laboratories of the Onco-Pharmacology at the National **Oncological Center of Bulgaria**, **Europe**:

<u>Study One:</u> **Professor Todorov** learned that *ovarian cancer cells* exposed to 200 nanograms (ng) per millimeter (ml) of **Carnivora** ® reduced their number 1500 cells to 435 cells within forty-eight hours of exposure.


<u>Study Two:</u> **Professor Todorov's** second study carried out for seven days on *human* brain cancer cells (glioblastoma) saw 200 ng/ml of **Carnivora** ® diminished the cancer cell number by half (from exactly 109 cells to 55). He proved that the smaller a tumor is, the more effectively **Carnivora** ® works.


For this reason, it's imperative to administer the **Carnivora** ® to patients as soon as any size, shape, or type of cancer is discovered. The earlier the chance of survival is dramatically increased.

**Study Three:** With this investigation, **Professor Todorov** exposed 2,500 experimental *human sarcoma cells* to **Carnivora** ® for *seventy-two hours*, at which time they dropped in number to 880 cells. This in vitro experiment can be transposed into a vivo finding.

**Study Four: Professor Todorov** reported that 1711 cells of *human ovarian cancer* diminished to 359 cells upon being exposed to 200ng/ml of **Carnivora** ® during a *forty-eight hour period*.

This particular cancer failed to respond to chemotherapy with cisplatin. Despite the *ovarian cancer cells being chemotherapy resistant*, **Carnivora** ® was able to reduce the cell number.





<u>Study Five:</u> In **Professor Todorov's** fifth study he examined cancer cells on a Petri dish and then under a microscope. He showed that treatment with 200ng/ml of **Carnivora** ® reduced 3100 cells of human <u>T-Lymphoblastic leukemia</u> to 1820 cancer cells in *seventy two hours*.

This is laboratory proof of **Dr. Kellers** experience in clinical practice in **Germany** that **Carnivora** ® works well after its long exposure (from four weeks up to six months) to the blood constituents of <u>chronic myeloid leukemia</u> and <u>chronic lymphatic leukemia</u>.


Based on **Dr. Helmut Kellers's** prolonged period of experience with treating <u>leukemias</u> using his Carnivora ® pump, these blood dyscrasias may be considered <u>reversible and curable</u>.

All of the <u>leukemia patients</u> who have consulted him during the past year <u>are still alive</u>, reside in their own homes, or ambulate as tourists vacationing in Germany.

<u>Study Six:</u> For this study **Professor Todorov** took 2,200 *multidrug-resistant human* sarcoma cells and reduced them to 1130 cells in seventy two hours by exposing them to 400mg of **Carnivora ®**.

<u>Study Seven:</u> In his seventh study **Professor Todorov** exposed <u>human leukemia cells</u> all of which had proven to be <u>multidrug resistant</u> to 200ng/ml **Carnivora** ®.

Within *seventy-two hours*, the abnormal, immature, and *leukemic white blood cells* responded well to **Carnivora** ® and were reduced in number from 2,250 to 570. *Leukemia* is successfully treated with squeezed juice of the **Venus' Flytrap**.



#### **Toxic Cancer Therapies Do More Patient Harm Than Good**

"If physicians prescribing for patients diagnosed with malignancies would begin immediately to use biological, natural, and non-toxic treatments, the worldwide medical community would have much greater success in achieving cancer emissions and/or cures ...

However, we who dispense non-toxic therapies most often must confront cancer in its end stages." - Dr Helmut G. Keller


"After immune abilities have been ruined by chemotherapy or radiation, is when cancer patients find their way to non-toxic therapies as a last resort. Holistic oncologists fighting to save lives this way are being presented with impossible odds!"


"It's a known fact - even the American cancer Society admits it - that a mere 5 percent of cancers are cured by chemotherapy ...

Non-toxic cancer therapies regenerate immunity and readily kill off multi-millions of tumor cells. This happens not out of neglect or abuse of one's immune system but by its being nurtured, bolstered, and reinforced. Immune system stimulation is mandatory in our modern polluted environments."

"For patients with early malignancies who come to him for treatment at his clinic in Germany before undergoing any noxious therapies, he achieves cancer remission for almost 98% percent of them".

- Helmut G. Keller, M.D. - Renowned German Cancer Physician





# Part 6









### **Orthomolecular Medicine**

**Nutrition - Detox - Chelation** 

VS

# Feline Leukemia (FeLV)

#### The Natural Remedy Book For Dogs And Cats - By Diane Stein

**Dr. Gloria Dodd, DVM** has had consistent success with treating *Feline Leukemia (FeLV)* for many years using **Orthomolecular, Homeopathic** and **Medical Ozone** protocols:

(N.B. **Homeopathy** is the leading "alternative medicine" treatment used by **physicians** in **Europe**. **Homeopathy** is also widely used throughout **Asia** and **Worldwide**).

However, despite her numerous successes in *reversing* "incurable" Feline Leukemia ... **Dr. Gloria Dodd** also makes it clear that ... Feline Leukemia (FeLV) becomes extremely difficult to treat if the animal has been on *cortisone*.

(N.B. All steroids destroy the immune system and add further toxicity (poisoning) to the body and cells ... making it more difficult to reverse immune deficiency conditions).

My treatment for *corticosteroid depressed cats* was *detoxification*, *stimulation of immune system* and supportive therapy for the involved organs:

Detoxification of the steroids by the homeopathic steroid, weekly administration of potentized homeopathic FeLV with weekly increased potencies (I may start at 30C and go up to 10M before completely ridding the cat of the virus).

Cats who have reverted to (FeLV) negative status (or sick, or positive status cats) break out again with the disease if stresses with *x-rays*, *steroids or vaccinations*, including the *FeLV vaccination* ... and *these must be strictly avoided*.

"In my practice these were very sick cats, some almost comatose and it took many months to bring a good majority back.

Some didn't make it, but the ones that did live became completely FeLV free – and even bred and had FeLV negative (and viral-free) kittens." – Dr. Gloria Dodd

I also use the EAV Electro-Acupuncture to *detox with nosodes* for *Rabies Vaccination FDVRTC* combination *vaccines*, any *pesticides* and *drugs* found.

Homemade clean diet detoxed by **Parcell's method** of Clorox soaks, *EAV Acupuncture*, medical ozone injections, which I used at the setting of 50 gaus-2 cycles per second frequency at 30 mins ... all heavy metals were also detoxed with homeopathic nosodes.

**Parcell's solution** is to *remove the pesticides and contaminants* from fresh fruits, vegetables and meats by soaking the food in a decontaminant solution. EAV refers to *Electro-Acupuncture*:

According to **Reinhold Voll, M.D. – Germany**, this is a method of *acupuncture therapy* as well as an accurate diagnostic. (More info: <a href="https://www.whale.to/c/wright1.html">www.whale.to/c/wright1.html</a>).


**Dr. Karen Becker, DVM** - "Steroids (also called *prednisone, cortisone* or the non-descript "allergy shot") are the <u>least optimal treatment choice</u> ... as they work by <u>suppressing your pet's immune system</u>.

*Steroids* actually *turn the immune system off*, which improves the symptoms remarkably fast but doesn't address the root issue of why your pet's immune system is overreacting in the first place.

Not only can *steroids* <u>have a negative effect on your pet's liver, adrenal glands and kidneys</u>, but suppressing your pet's immune system with steroids also allows for opportunistic yeast and bacteria to grow on your pet's skin, sometimes <u>increasing the chances that antibiotics may be prescribed</u>."

**Dr. Jeffrey Levy** - "Corticosteroids (cortisone-type anti-inflammatory drugs) are the most abused and dangerous class of drugs. They do <u>not cure</u> the underlying cause of the problem, they usually make the <u>underlying</u> problem, "the <u>real</u> problem" ... <u>worse</u>!"

http://www.shirleys-wellness-cafe.com/steroids.htm



What eventually happens is that immune system becomes weak and ineffective or damaged and over-reactive and disease is pushed deeper into the body to come back stronger and more difficult to get rid of at a later date.

This is called trading ACUTE disease for long-term CHRONIC disease, and it is one reason why so many of us are chronically ill today.

Like antibiotics, steroids are one of the most abused class of drugs in the orthodox veterinarian field of medicine. At one time, they were reserved only for the extreme emergency cases.

Today, steroids are being used on the most trivial of conditions. Why? *They give the appearance of an instant miracle cure which matches the expectation level of the client.* 


So, many doctors and veterinarians turn to steroids as the first, rather than the last, line of attack for their anti-inflammatory and anti-allergic effects. Steroids mimic the action of the adrenal glands, the body's most powerful regulator of general metabolism. Far from being a wonder drug, <u>steroids cannot cure one single condition</u>. All they do is suppress the body's ability to express a normal response.


One study tracked the progress of 4,993 people with rheumatoid arthritis for 15 years, monitoring their medications and subsequent health. Those who'd taken 5 milligrams to 10 milligrams of prednisone a day were twice as likely to break their hips and  $2\frac{1}{2}$  times as likely to develop cataracts as those who had taken no prednisone, the study says.

And those who'd taken the steroid at these low doses for three or more years were 3.2 times as likely to develop cataracts as those who had not taken prednisone, it says. Findings are being presented today in **San Francisco** at a meeting of the **American College of Chest Physicians.** 

<u>Steroid abuse can lead to serious, even irreversible health problems</u> (for humans and animals). Some of the most dangerous among them include *liver damage, jaundice* (yellowish pigmentation of skin, tissues, and body fluids), *fluid retention, high blood pressure, increases in LDL* (bad cholesterol), and *decreases in HDL* (good cholesterol).

http://www.shirleys-wellness-cafe.com/steroids.htm





# Part 7









### Mega Dose Vitamin C Cure

#### VS

# Feline Leukemia (FeLV)

## 20+ Years of International Veterinary Case Studies

http://IntegrativeVeterinaryCenter.com/services/cancer-therapies/

http://nutrionomics.com/iv\_vitamin\_C\_iv.html




- \* Mega Dose Vitamin C has proven to reverse positive FeLV Blood Tests.
- \* Intravenous Vitamin C produces H2O2 in high yields, thus, flooding the body at the cellular level with Oxygen Medicine ... H2O2 is the natural primary first line of defense for the immune system in *fighting viruses and pathogens*.
- \* Mega Dose Vitamin C will boost the immune system, thus, successfully treating numerous chronic conditions associated with immune deficiency diseases.
- \* Mega Dose Vitamin C in combination with other vitamins, minerals, nutrients and enzymes will optimize the results of immune boosting therapies.
- \* Intravenous Vitamin C floods the body with significantly greater concentrations of vitamin C, than could ever be absorbed through the digestive system alone.
- \* Intravenous Vitamin C is safe and extremely effective therapy, supported by vast international research, including the *U.S. Vitamin C Foundation*:

http://www.vitamincfoundation.org/ivc/

**Mega Dose Vitamin C** is not a "cure all panacea". However, it is supported by an impressive amount of international research in treating numerous conditions across a vast spectrum of Human Medicine and Veterinary Medicine.

http://nutrionomics.com/index iv therapies.html



<u>In United States:</u> In 1977, during a routine blood workup on a **1 1/2 year old female Persian**, she was found to be *positive for FeLV* and no display of clinical *symptoms for leukemia*.

The patient was being treated for an unrelated FeLV condition and was administered by one quarter teaspoonful of **Mega C Plus** daily in her wet food.

To evaluate the patient's progress to the vitamin/mineral protocol, a second blood workup was done nine weeks later, and it was noted *the once-positive FeLV was now negative*.

My conventional training told me this had to be a "spontaneous remission"; the "experts" contend a positive FeLV cat cannot be reversed.

After some *fifty positive cats became negative*, the "experts" were wrong ... *Positive FeLV felines can become negative*!

Dr. Wendell Belfield, DVM - http://www.belfield.com/

#### **In United States:**

In 1977, hundreds of FeLV positive cats have become negative worldwide!

Mardi Jacob, Director of Pet Pride Cats of Oregon, a rescue facility in Portland, has reported over a five year period that she *reversed 159 cats!* 

To give credence to this accomplishment, the FeLV testing was performed at the diagnostic laboratory at the **School of Veterinary Medicine**, **Washington State University**.



<u>In United States:</u> In 1983, the author published a professional paper: "An Orthomolecular Approach To The Prevention and Control Of Feline Leukemia."

During the 70's and 80's, there was little information in the scientific literature to support the action and effects of vitamins and minerals on retroviruses. This was the author's first attempt to describe his clinical observations.

The 90's, however, have brought scores of scientific papers that have supported his findings. These new clinical observations are presented in a new and exciting text book, "Alternative and Complementary Veterinary Medicine", published by Mosby and soon to be available to veterinarians.


Many of the felines were afflicted with secondary *FeLV* effects such as barren queens, miscarriages, fetal resorption, and upper respiratory diseases. While on the **Mega C Plus** protocol, these conditions were eliminated.

The protocol is designed to **optimize immune function** through nutritional immunotherapy. It is important to understand and remember those cats that become *FeLV positive were immune deficient* ... the immune system is unable to fend off this "super bug."

There are some felines that are borderline; that is they have sufficient immunity to fend off the virus and will test FeLV negative, but *when vaccinated* with the leukemia vaccine, they *test positive for FeLV*. Some of these cats become symptomatic and die. It is the author's contention that some cats' immune systems cannot take the added burden of the leukemia vaccine.

Improving immune function nutritionally is not a "quick fix," it will take time. Young felines up to two years of age can turn around within three months. The older the cat the longer it will take to turn around; a five year old that has been infected most of its life may require as long as three years.

- Dr. Wendell Belfield, DVM - http://www.belfield.com/



# <u>Intravenous</u> <u>Mega Dose Vitamin C</u>

<u>VS</u>

# Human Leukemia ... Swine Flu and Coma

http://IntegrativeVeterinaryCenter.com/services/cancer-therapies/

http://nutrionomics.com/iv vitamin C iv.html



We can thank **60 Minutes** New Zealand for the following report:

**60 Minutes New Zealand** recently produced and broadcast the story of **Allan Smith**, (a dairy farmer in **New Zealand**) who contracted **Swine flu** in 2009, developed signs of **leukemia** while in hospital, before his "health" continued to deteriorate into a **coma**:

**Standard Allopathic Medicine** treatments were showing themselves to be ineffective in treating **Allan Smith** throughout his ordeal. X-rays showed a "white-out" condition in his lungs, his lungs filled up with mucous and *he rapidly came perilously close to death*.

His condition was so grave that the <u>hospital was ready to pull the plug on his life support</u> system. To complicate things further ... **Allan Smith** also showed signs of "leukemia".

(N.B. <u>Similar symptoms</u> are reported in many sick felines and kittens in final disease stages before death ... including, those diagnosed with <u>Feline Leukemia</u> (<u>FeLV</u>).

What unfolded was a microcosm of contrasting health care philosophies, a territorial battle wherein the patient's life was clearly secondary to standard protocol. At stake in the area of personal human medicine and veterinary medical discretion is whether patient health will prevail over methods and practices that inhibit such outcomes.

As you will see ... while the hospital staff "did their best", and while they went "by the book", Mr. Smith's condition got progressively worse while under their care in hospital, their practices and policies inhibited his ability to stay alive, not to mention restore his health ... the culmination of which, lead to the hospital staff "fighting hard to prevent" the administration of inexpensive intravenous vitamin C and a chance to save his life.

Further standing in the way of success ... the hospital staff's collective and unanimous belief was that such <u>restoration was "not even possible, under any circumstances"</u> ... they had written him off, and were ready to get on to other, <u>"more viable patients"</u>.

... Mr. Smith made a swift and complete recovery after administration of vitamin C!!!





Sadly, similar drama is played out in hospitals and clinics all around the world, where doctors / veterinarians will defy their sworn "Hippocratic Oaths", by staunchly fighting against, advising against, and refusing to administer non-toxic and life-saving therapies, (scientific and medically proven), when those safe treatments do not fall in line with their own medical dogma ... such as, in strict allopathic medical "healthcare" systems.

Fortunately for **Mr. Smith,** his family's knowledge of healing therapies was far more advanced than his own medical doctor's education and beliefs ... and their minds were "more open". It was **Mr. Smith's** family who suggested "trying" high doses (50g per day) of **intravenous vitamin C** before they switched off his life-support machine.

The subsequent 9 weeks of legal costs, hospital costs and life-support costs, in addition to, the exhausting efforts of everyone involved, and the sheer magnitude of political and legal fighting ... pails in significance to the ensuing chaos and "few dollars" (literally!) it would have cost for the immediate administering of **intravenous vitamin C**.

**Mr. Smith** could have been healed and out of hospital in "days" or (if it had not worked) his life-support machine would have also been switched off in days (not 9 weeks) later!


... Mr. Smith made a swift and complete recovery after administration of vitamin C!!!

The hospital gave **Mr. Smith** 25 grams of **vitamin C** every 6 hours. <u>There was so much improvement over the next two days</u> that the hospital decided to reinstate his intensive care - <u>but they discontinued the vitamin C!!!</u> - saying that he had improved only because they had rolled him onto his side or his stomach instead of keeping him on his back!!! ... Not surprisingly, his condition deteriorated again without the vitamin C!!!

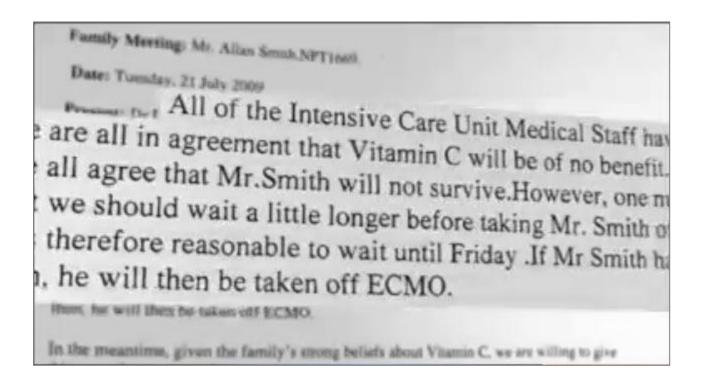
The family moved **Mr. Smith** to another medical facility that "<u>reluctantly" allowed</u> the **IV** vitamin **C** (albeit at a lower dose), and <u>his lung function gradually improved.</u>

<u>He came out of coma after four weeks</u>, and after taking **vitamin C orally**, he gradually improved enough to be discharged. *One year later, he was back to flying his plane and surveying his farm in New Zealand*.

None of the hospital doctors who fought so hard (for 9 weeks) to prevent his treatment with vitamin C have ever acknowledged their error.



Below is a copy of the doctor's report from the hospital in relation to **Mr. Smith's** case:



We'll let the video, produced by 60 Minutes New Zealand, tell the story:


http://3news.co.nz/Living-Proof-Vitamin-C---Miracle-Cure/tabid/371/articleID/171328/Default.aspx

Follow the link and watch the 18-minute video, and watch the drama play out:

Living Proof: Vitamin C - Miracle Cure? - 60 Minutes - Video - 3 News

A report and review from Dr. Mercola, U.S.:

http://articles.mercola.com/sites/articles/archive/2010/10/29/high-dose-iv-vitamin-c-found-useful-for-near-terminal-swine-flu.aspx



**Intravenous vitamin C** is effective in treating innumerable disease conditions.

**Intravenous vitamin C** is an extremely effective and inexpensive medicine for the medical industry to purchase and for doctors, hospitals and clinics to administer.

**Intravenous vitamin C** has an extensive verifiable scientific and medical background (50+ years) ... and has proven to be effective in treating innumerable disease conditions.

http://nutrionomics.com/iv vitamin C iv.html

**Mr. Smith's** case showed what supplementing the body with **high doses of vitamin C** can do in healing the body, reversing acute stages of disease with multiple symptoms.

Vitamin C is an essential nutrient with specific purpose in human and animal bodies.


**Vitamin C** produces high yields of **H2O2** in the body. **H2O2** is critical in hundreds of cellular processes and provides an abundance of **energized oxygen** at the cellular level. The body needs an **oxygen-rich** internal micro-environment in order to maintain optimal metabolic health and cellular function:

"Dysfunctional oxygen metabolism is the greatest threat to human and animal health in the 21st Century." - Dr. Majid Ali, New York.

<u>Hypoxia</u>, or lack of oxygen in the cells and tissues, is the <u>fundamental cause for all</u> <u>degenerative disease that plagues modern society</u> ... and when <u>medications</u> (with toxic side-effects) are given, they <u>further deplete oxygen</u> and the downward spiral continues.

Delivering oxygen to an oxygen depleted environment ... changes all that. For example, via HBOT - Hyperbaric Oxygen (O2), Medical Ozone (O3), Hydrogen Peroxide (H2O2), Singlet Oxygen (1O2).

http://mosao2.org/news.html



# <u>Intravenous</u> <u>Mega Dose Vitamin C</u>

### ... and the Law

http://IntegrativeVeterinaryCenter.com/services/cancer-therapies/

http://nutrionomics.com/iv vitamin C iv.html



We, as patients (and our beloved pets) have the right to any therapy that is not prohibitively expensive, established to be effective, and not prohibitively toxic.

Any physician, veterinary professional or panel of hospital-based physicians, that claim **intravenous vitamin C** is experimental, unapproved, of no value, or posing unwarranted risks to the health of the patient, is demonstrating a <u>complete and total ignorance and denial of vast international scientific literature of the highest credibility</u>:

Intravenous Vitamin C Research: www.nutrionomics.com/iv vitamin C iv.html

A doctor does have the right to refuse to see or treat you. A doctor does not have the right to deny you any therapy that is inexpensive and non-toxic.

<u>Ultimately there is no defense</u> for a doctor / veterinarian withholding valid treatment ... especially when that information can be easily accessed.


While a hospital or veterinary clinic may or may not have a legal right to tell its doctors what they may or may not do, the patient and the family of the patient have the legal right to sue that hospital for any negative outcome that is perceived to directly result from such interference in patient care ... like the case with **Mr. Smith (AP video above).** 

The patient and the family of the patient also have the right to sue any physician that refuses to administer an *inexpensive*, *non-toxic therapy* that is established to be of use in the medical literature, such as **intravenous vitamin C**, especially when no other options other than permitting the patient to die are offered.

Doctors have a very strong herd mentality, they do not do well when forced to deal with a lawsuit alone; which would seriously question why an approved medicine such as intravenous vitamin C was withheld from the patient (Mr. Allan Smith).

Certainly as is the case in the **second video (below)** regarding *cancer* and the use of **intravenous vitamin C**; this topic is becoming increasingly pressing and relevant to all of us as instances of cancer rates continue to climb ... it's our responsibility to become informed rather than just believing that "trust" in medical authority is our best option

http://video.abovetopsecret.com/sbplayer.php?vid=3102



# <u>Intravenous</u> <u>Mega Dose Vitamin C</u>

<u>VS</u>

### **Multiple Cancers**

# 50+ Years in International Science and Medicine



Orthomolecular medical researchers, including **Nobel laureate Linus Pauling**, have long recognized the great importance of **vitamin C in fighting cancer**. He and Scottish medical doctor - **Dr. Ewan Cameron** - published "*Cancer and Vitamin C"* in 1979.

Then **Hugh D. Riordan, M.D.,** and his son **Neil H. Riordan, PhD.**, of **The Center for the Improvement of Human Functioning in Wichita, KA**, further scientifically validated the intravenous use of **vitamin C** at high concentrations to **kill tumor cells**.

**The U.S. National Institutes of Health (NIH)** confirmed in 2005 that **vitamin C** is selectively **toxic to cancer cells** and that tumor-toxic levels of **vitamin C** can be attained using intravenous administration.

The idea that **vitamin C** protects against cancer is *more than half a century old* but was *discarded by U.S. pharmaceutical controlled medicine 20 years ago* after a key study found no benefit in giving **vitamin C** to patients with *advanced cancer*. Turns out, the people behind the study failed to understand the difference between **vitamin C** given orally versus intravenously.

(For those of a skeptical mind ... one may conclude this study was "intentionally designed" by doctors and scientist supporting the interests of "their cash-cow" pharmaceutical industry. There is no other logical explanation for such "kindergarden" levels of knowledge and error).

When we take **vitamin C orally**, it will absorb in limited amounts into the body and must pass through the stomach and at about 4000 milligrams, people have what is called "bowel intolerance" (diarrhea) ... a common symptom of antibiotics and innumerable pharma drugs.

However, when we take **vitamin C intravenously**, it will flood the cells and tissues with far greater amounts of **vitamin C** ... as much as 100,000 milligrams (100 grams)! You bypass the bowel intolerance problem when you bypass the stomach ... flooding the body, cells and tissues with vital tools / nutrients it needs naturally biologically to promote healing, boost metabolic and immune function, reverse the disease process ... without any harm or toxicity to healthy cells.


We typically administer between 25 and 100 grams of **vitamin C** intravenously (in an IV).

High levels of **vitamin C** fight the risk of infection and the pain of metastases, and they actually aid in the *defeat of the cancer cells* themselves, through an elegant mechanism that does no harm to healthy cells. **Vitamin C** can neutralize and eliminate a wide range of *toxins*.

**Vitamin C** enhances your immune system's ability to neutralize *bacterial and fungal infections*. When **vitamin C** was tested in the laboratory, it was found to be able to *weaken or defeat a high proportion of many cancer cells*.

Cancer patients are typically significantly depleted of ascorbic acid (vitamin C). Additionally, the more stress cancer patients are under, the more vitamin C they use up. Intravenous vitamin C is an important part of any cancer therapy ... and healing numerous other common diseases.

http://www.euro-med.us/cancer-treatment/complementary-therapies.cfm



## <u>Intravenous</u> <u>Mega Dose Vitamin C</u>

# Complete Cellular Protection Against ...

# Nuclear Radiation Poisoning ... and Related Cancer

<u>Japan Studies – 2012</u>

Pre-treatment with **intravenous vitamin C** and other oral antioxidants has been demonstrated once again to provide significant protection against radiation poisoning and cancer ... confirming research showing vitamin protection done nearly 20 years ago:

**Dr. Atsuo Yanagisawa, M.D., Ph.D.,** from the *Japanese College of IV Therapy* recently conducted a study which found that Fukushima workers who underwent a **high-dose vitamin C** pre-treatment prior to handling radioactive debris during cleanup efforts were protected against *DNA damage and cancer*.

**Dr. Yanagisawa** evaluated men between the ages of 32 and 59 that worked between five and six weeks in a *high-radiation area* of **Fukushima, Japan**. Some of the men received 25,000 milligrams (mg) of *intravenous vitamin C therapy* along with oral intake of other powerful antioxidants like alpha-lipoic acid and vitamin E prior to entering the *contaminated area*, while the *others received no pre-treatment at all*.

After taking blood samples from all the men and evaluating for whole blood count and chemistry, and plasma levels of free *DNA* and 47 cancer-related gene expressions ... **Dr. Yanagisawa** and his team found that those who received the mega dose **intravenous vitamin C** therapy experienced no increase in cancer risk or change in free *DNA*.

Those who did not receive the treatment ... had significantly increased cancer risk.

Those who did not receive pretreatment, but that received a post-treatment intervention with the same regimen (mega dose **intravenous vitamin C** and oral anti-oxidants) for two months, however, saw their heightened free DNA levels return to normal.

<u>Their overall cancer risk score also returned back to normal</u>, illustrating the incredible power of **vitamin C** and other antioxidants to <u>protect against</u>, <u>and even reverse</u>, <u>the damage caused</u> by radiation.

(N.B. Alarmingly, the **U.S. FDA** is currently trying to ban the manufacturing and distribution of **injectable vitamin C** - despite its comprehensive internationally proven remarkable power to heal conditions that conventional U.S pharmaceutical medicine can't touch.

Even though **intravenous vitamin C** is being used in burn units around the world, including in the **U.S.** and has been adopted by the **U.S. Military** for this purpose, the **National Institutes of Health (NIH)** refuses to fund any studies using **intravenous C** in patients Instead of banning **intravenous vitamin C**. the **U.S. Government** should be supporting research into it!!!

www.naturalnews.com/034993 vitamin C radiation poisoning cancer.html#ixzz2P8p0AKd3



### Japan Studies - 2012:

#### <u>Intravenous Mega Dose Vitamin C</u>

#### ... Cancer Research

http://nutrionomics.com/Article%20-%20Vit%20C/Vit C Radiation Japan.pdf


http://orthomolecular.org/resources/omns/v08n06.shtml


http://nutrionomics.com/index\_japan.html

#### **Videos:**

http://www.getwellslidell.com/?page\_id=598

http://www.youtube.com/watch?annotation\_id=annotation\_456205&feature=iv&src\_vid =aX8c81N\_6vI&v=tJJGZ12kDDQ





# Part 7









### "The Artemisinim Cure"

#### VS

### **Cancer and Leukemia**



So far, the most extensive study on the use of **Artemisinin** as an anti-cancer agent was carried out by bioengineering scientists **Dr. Narenda Singh** and **Dr. Henry Lai** of the **University of Washington, U.S.** 

The following study was reported in the <u>Journal Life Science (70 (2001): 49-56):</u>

In laboratory studies of chemo radiation on *resistant breast cancer cells*, revealed that artemisinin has *75* percent cancer cell killing properties in 8 hours and almost 100 percent killing properties within 24 hours when these cancer cells are "pre-loaded" with iron after incubation with holotransferrin ... on the other hand, the normal cells remained virtually unharmed by the non-toxic artemisinim.

Another study showing the effectiveness of artesunate in treatment of cancer was also published in <a href="https://doi.org/10.2011/961-73">Oncology (April 2001: 18(4): 767-73):</a>

The fact that iron content of cancer cells is high has also been used in another anti-cancer therapy called *Zoetron therapy*, where iron containing cancer cells are induced into motion using a magnetic device to induce resonance. Resonance generates heat. Cancer cells are more sensitive to heat compared to normal healthy cells. When cancer cells are heated to a certain temperature, they die while normal cells survive.

Artemisinin is effective against a wide variety of cancers as shown in a series of successful experiments:

The most effective is *leukemia* and *colon cancer*. Intermediate activities were also shown against *melanoma, breast, ovarian, prostate, CNS* and *renal cancer*. Although artemisinin is insoluble in water, it is *able to cross the blood brain barrier* (water soluble artesunate is the weakness among the derivates) ... and may be particularly suitable for *curing brain tumors*, together with *Poly-MVA* (a metalo-vitamin).

In addition to the high affinity for iron in aggressive cancer cell types, most cancer cells also lack the enzyme catalayse and gutathione peroxidase. Catalayse breaks down *hydrogen peroxide*. A low catalayse content means a higher *hydrogen peroxide* load, which can release *superoxide* free radicals when properly stimulated to do so.

This is in fact one common mechanism among chemotherapeutic agents as well as **vitamin C**. These traits make cancer cells more susceptible to oxidative damage as compare to normal cells in the presences of hydrogen peroxide. For this reason, administration of **vitamin C** in high dose is acceptable, although a gap of 2-3 hours is preferred.


**Dr. Rowen**, a naturally oriented U.S. doctor and editor of the medical newsletter "Second Opinion", says the **Hoang family of physicians in Vietnam** has used **arteminisin** in the treatment of cancer for years:

They have reported that, over a 10-year period, more than **400 patients** were treated with *artemisinin* in conjunction with a *comprehensive anti-cancer program* with 50 to 60 percent *long-term remission rate*. The safety record of *artemisinin* has well been **studied for over 25 years**. No significant toxicity in short-term use for malaria at high dose of up to 70 mg/kg per day has been reported.

**Artemisinin** is not a stand-alone chemotherapeutic agent. A combination of nutritional supplements (such as *green tea, CoQ10* and *pancreatic enzyme*) as well as a good anti-cancer diet is required.

**Dr. Lam -** <a href="http://homepage.ntlworld.com/john.tilston/New%20Cancer%20Treatments/Artemisinin.htm">http://homepage.ntlworld.com/john.tilston/New%20Cancer%20Treatments/Artemisinin.htm</a>





# Part 7







# "The Ukraine Cure" Greater Celandine Plant

#### VS

### **Cancer and Leukemia**

http://www.ukrain.ua/

http://nutrionomics.com/index iv therapies.html

http://nutrionomics.com/Article%20-%20Ukrain/ukrain\_results\_full.pdf



#### THERE IS A PLANT FOR EACH DISEASE:

**Greater celandine ("Ukrain")** contains more than 40 alkaloids. Each alkaloid has its specific effect on the human body. Only those alkaloids which are relevant for cancer treatment are used in **Ukrain**. **Ukrain** accumulates very quickly in cancer tissue.

**Greater celandine ("Ukrain")** has been tested on more than *100 cancer cell lines*, so far, including *leukemia* ... and has *proven to be effective against all cancer cell lines*. For **Ukrain**, some modified alkaloids are used which are relevant for cancer treatment.

The immunomodulating effects of **Ukrain** include improvements in total T-cell, T-helper cell, and NK-cells counts, a decrease in T-suppressor cells, and a normalizing of the H/S ratio in cancer patients.

- **Ukrain** successfully treats cancer and *leukemia*.
- Ukrain destroys only cancer cells ... and does not harm healthy cells.
- **Ukrain** regenerates the immune system... beneficial to immune deficient FelV felines.
- Ukrain is the only drug which accumulates quickly and only in cancer tissue.

In contrast to conventional cytostatics, which destroy cancer and normal cells, **Ukrain** is toxic only against cancer cells and has been described as a malignotoxic agent.

Results have been confirmed independently in numerous countries, including, **Germany**, **Portugal**, **Italy**, **Sweden**, **Poland**, **Austria**, **Switzerland**, **Russia**, **Belarus**, **Georgia**, **Ukraine**, **Lithuania**, **Australia**, **U.K. and U.S.**:

National Cancer Institute, Bethesda, Maryland, USA

**Rochester University, USA** 

**EORTC - European Organisation for Research and Treatment of Cancer, Belgium** 

**Eberhard-Karls-University Tubingen, Germany** 

Instituto Nacional de Cancerologia, Mexico City, Mexico

**Ukrain** is a registered cancer therapy in *multiple European countries*, *Asia* and *United Arab Emirates*. **Ukrain** currently has "Orhpan Drug Status" in the **U.S.** and *Australia*.



#### THERAPY SUCCESSES WITH UKRAIN:

**Ukrain** has been tested at the **National Cancer Institute**, **Bethesda**, **Maryland**, **USA**, on <u>60 cancer cell lines</u>, representing eight important human malignant tumors: brain, colon cancer, two lung carcinomas, kidney, ovarian, melanoma ... and <u>leukemia</u>.

... Ukrain was effective against all cell lines (NCI cell lines).

In addition ... **Ukrain** has achieved <u>more than 70% complete remissions</u> with <u>prostate</u> cancer. Patients diagnosed with <u>metastasizing breast cancer</u> have known to live without recurrence for more than 25 years thanks to **Ukrain** as monotherapy.

Patients diagnosed with *metastasizing colonic cancer* have known to live without recurrence for more than 20 years thanks to **Ukrain** as monotherapy. The therapeutic dose of **Ukrain** has <u>no side-effects</u> ... ideal for treating children, <u>pets and other animals</u>.

Mmalignocytolytic effects of **Ukrain** in prostate cancer were confirmed in a **Germany**:


74 patients with *prostatic carcinoma* were involved in a controlled study at the **Villa Medica Clinic (Edenkoben, Germany).** 

These patients had <u>already been treated according to all conventional therapy protocols</u>, and due to relapse and/or progression of the disease ... <u>no further conventional medicine</u> <u>options were now available (for example, stage IV cancer – sent home to die)</u>.

They were treated with **Urain**, and partially at the same time with **local hyperthermia**, and the following results were obtained: **complete remission** (full tumor destroyed) in **73% of patients** and partial remission (partial tumor disappearance) in 22%, with only 5% of patients showing no effect on the progress of the disease.

**Ukrain** has immune modulating effects beneficial to *HIV-positive people* (and also beneficial to immune deficient *FelV positive felines*). In a tiny study in **China**... the patient's lesions shrank and T-cell counts increased in Karposi's Sarcoma patients.





# Part 8







## "Moringa Oleifera"

#### VS

### **Cancer and Leukemia**

- 1. http://www.academicjournals.org/ajb/PDF/pdf2010/6Dec/khalafalla%20et%20al.pdf
- 2. http://www.academicjournals.org/ajb/PDF/pdf2011/4Apr/Khalafalla%20et%20al.pdf
- 3. http://bioweb.uwlax.edu/bio203/s2012/moldenha\_kat2/Cancer%20Research.htm



**1.** Many of the pharmacological principles currently used as anti-cancer agents were first isolated from medicinal plants throughout the world. Important anti-cancer agents are extracted from plants because they cannot be synthesized chemically on a commercial scale due to their complex structures that often contain several chiral centers.

The aim of this study was to test different extracts from the leaves of **Moringa Oleifera** for activity against *leukemia* and hepatocarcinoma cells in vitro.

The extracts could kill majority (70 - 86%) of the abnormal cells among primary cells harvested from 10 patients with *acute lymphoblastic leukemia* (ALL) and 15 with *acute myeloid leukemia* (AML) as well as a culture of hepatocarcinoma cells (75% death).

In conclusion, **Moringa oleifera** may have potential for use as source of natural treatment for diseases such as cancer and *leukemia*.


**2.** The present study was aimed at investigating **Moringa oleifera plant** leaves and the effects of its crude extract *anti-leukemia* activity on *leukemia cells*. Several secondary metabolites are present in **Moringa oleifera** as the plant serves as reservoirs for various bioactive compounds.


Ethanolic extracts killed about 36% of abnormal cells among primary cells harvested from 3 patients with *acute myeloid leukemia* (*AML*) and hepatocarcinoma cells HpG2. These results provide in vitro evidence and support the traditional use of **Moringa oleifera leaf** as a potent source of *anti-cancer*.

**3.** Mice with the fatal cancers were treated with **moringa olifera extract**, while other mice with cancer were left untreated as a control group; another group of healthy mice was treated with **moringa** as were the sick mice as a second control group.

The mice treated with moringa survived and appeared to have lost their tumors. Within a month, they went from sickly looking to healthy looking with shiny coats ... The mice not treated with the moringa died.

The healthy mice who were administered **moringa** became more active, appeared younger as evidenced by the color of their fur and generally appeared even healthier.





# Part 9











## **Conventional**

## **Allopathic**

**Medicine** 





<u>Conventionally trained medical and veterinary professionals</u> will address symptoms and they will do so with drugs and surgery, but they will NOT investigate existing "proven" international alternative methods, of remedying disease and curing all together.

### U.S. medical and veterinary professionals simply have not been given the tools nor the education required to address these problems in the manner required.

In the end, they are as much a victim as we are. Their trained and limited view of where "reputable sources may be allowed to exist" is at the <u>heart of their brainwashing</u>.

Sometimes they are even more so victims then ourselves because their mental fortitude has been so coerced over many years of <u>establishment indoctrination</u> that they <u>cannot consider important information</u> like that presented in the OP video (Mr. Allan Smith - New Zealand Farmer ) as <u>factual or possible in anyway shape or form</u>.


They could never believe (due to conditioning and practice) that answers to many fatal and debilitating conditions and diseases could be solved by what a laymen could easily understand and implement.


To even suggest that the medical establishment's approach to chronic disease is completely wrong is sacrilege. I've witnessed the close-mindedness and absolute refusal to consider facts first hand among some former MD friends I once had.

However I know <u>they should not be inherently blamed for their ignorance</u> on the fact that they are used as <u>status quo gatekeepers</u> and public authority figures put in place by a system that has been <u>thoroughly implanted to protect the flow of profit at all costs</u>.


They can be blamed however, for never considering, researching and looking into information that contradicts their "professional training". For this, we all suffer the consequences.

They are wonderful at emergency room surgeries and putting you back together after becoming mangled in a car crash, but for <u>treating chronic disease they are abhorrently misinformed, enabling ... and a big part of the problem</u>.






# Part 10







## **FeLV Study Links**

### **Research Links**

## **MOSA Links**

## **Donations**



# MOSA - Medical Oxygen Society of the Americas International Research Links:

**DONATE HERE ... Partner Organization / Charity Link ... (TBD)** 

http://mosao2.org/felv.pdf

http://mosao2.org/veterinary.html

http://mosao2.org/news.html

http://mosao2.org/news o2.html

http://mosao2.org/news\_o3.html

http://mosao2.org/news\_H2O2.html

http://nutrionomics.com/

http://nutrionomics.com/index iv therapies.html

#### **Contact MOSA - FeLV Study Group:**

Email: info@mosao2.org

Contact Info: <a href="http://mosao2.org/contact.html">http://mosao2.org/contact.html</a>



# Medical Oxygen Society of the Americas



Millenium III Healthcare

